

#### LSUNO Online Attendance Certification Supervisor

**Version Date: November 11, 2019** 

#### Table of Contents

LSUNO Online Attendance Certification Supervisor	1
Online Attendance Certification - Supervisor	1

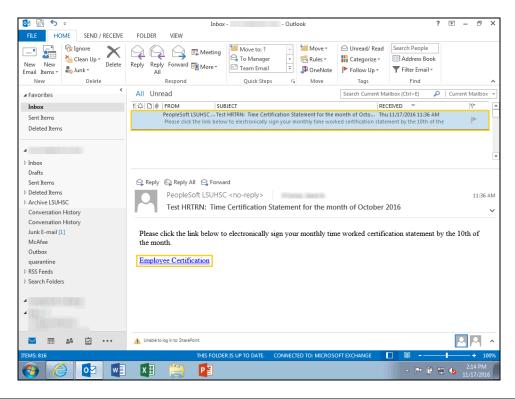
#### **LSUNO Online Attendance Certification Supervisor**

#### **Online Attendance Certification - Supervisor**

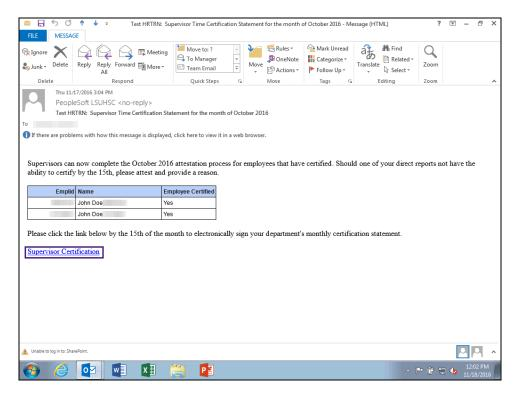
#### Procedure

In this topic you will learn the Online Attendance Certification - Supervisor process.

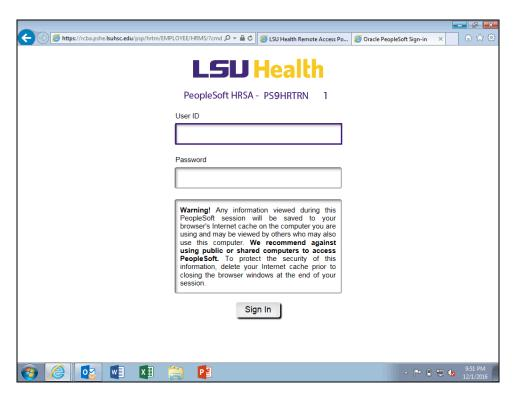
Step	Action
1.	Outlook is used notify employees that certification is required via email. The employee will certify his/her attendance within PeopleSoft Self-Service.
	NOTE: Employee Attendance Certification must be completed by the 10th of each month.
2.	<ul> <li>The Email notification life cycle is defined as follows:</li> <li>5th of each month - an email notification will be sent to employees requesting that they electronically sign their attendance certification statement.</li> <li>9th of each month - email reminder sent to those that have not yet certified.</li> <li>11th of each month - Supervisors will receive an email notification to certify attendance for each of their direct reports. The email will provide the status of each direct report's certification.</li> <li>NOTE: Supervisor Overrides: In the event that an employee is on extended absence and unable to certify, Supervisors can complete their required certification by providing an override reason (transfer, termination, extended absence, FMLA) and comments explaining the need for the override. When the employee returns s/he will certify attendance for previous months.</li> <li>14th of each month - Supervisors failing to certify for one or more employees will receive a reminder.</li> <li>NOTE: If the employee and/or supervisor have not certified by the 15th, overdue notices will be sent.</li> <li>15th of each month - Employees failing to certify receive an Overdue Notice. Their supervisor is also notified that the employee's certification is overdue.</li> <li>20th of each month - Supervisors failing to certify for their direct reports receive an Overdue Notice. Their immediate supervisor also receives a notice.</li> <li>25th of each month - HR is notified of all employees and supervisors who have not certified.</li> </ul>



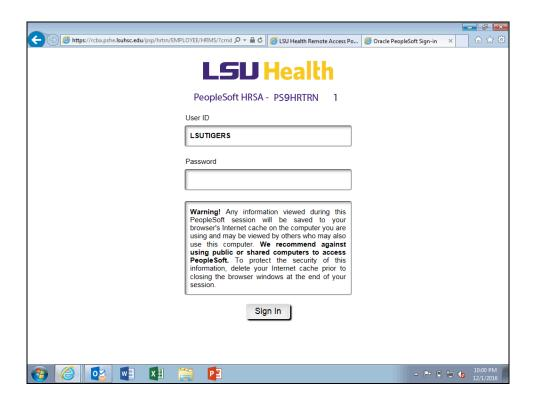
Step	Action
3.	On the <b>5th of each month</b> , <b>employees</b> will receive the email displayed here to begin
	the certification process.



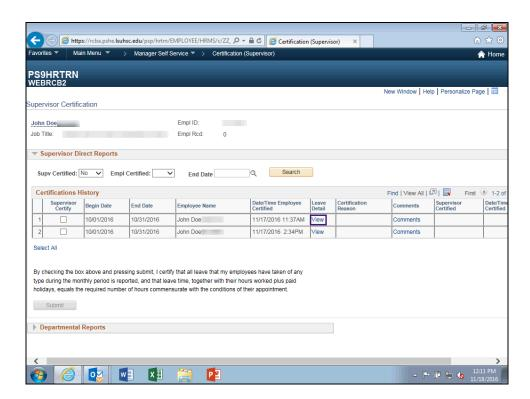
Step	Action
4.	On the 11th of each month, Supervisors will receive the email displayed here.
	Click the Supervisor Certification link.
	NOTE: If you are using a cellphone, ipad, or other type of mobile device, clicking the link will take you to the remote LSUHSC logon page and the fluid menu. Please see the last page of this document for remote access logon on and fluid menu navigation instructions.    Supervisor Certification



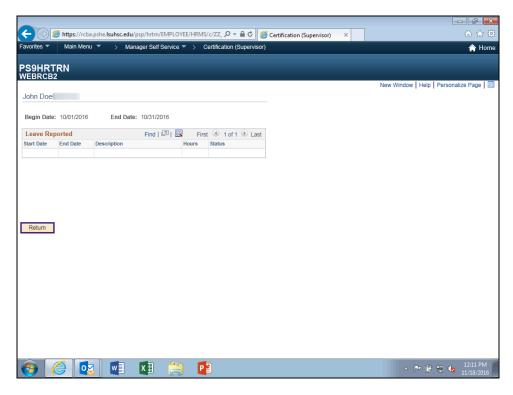
Step	Action
5.	Enter the desired information into the <b>User ID</b> field. Enter " <b>LSUTIGER1</b> ".



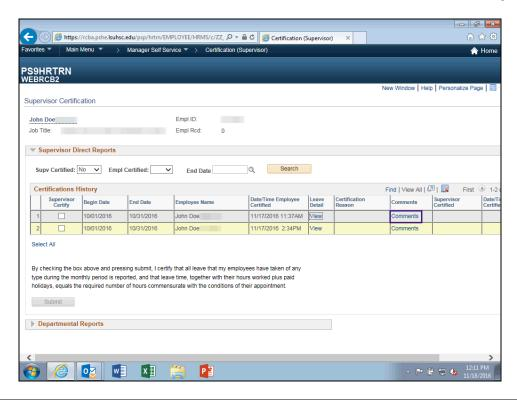
Step	Action
6.	Enter the desired information into the <b>Password</b> field. Enter "GeauxTigers".



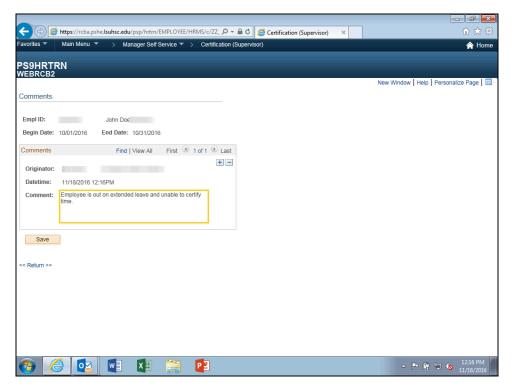
Step	Action
7.	You can view an employee's absence detail by clicking the View link in the Leave Detail column.
	Click the <b>Line 1 View</b> link.



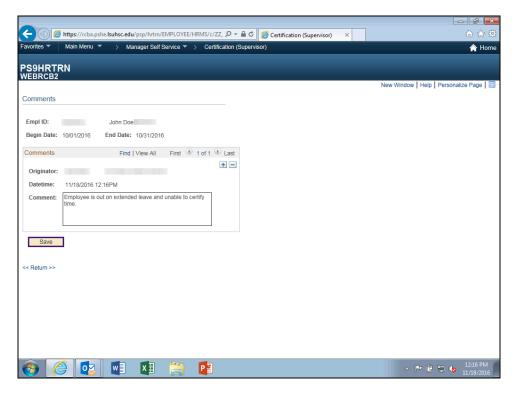
Step	Action
8.	In this example, the employee had no absence taken during the month.
	Click the <b>Return</b> button.  Return



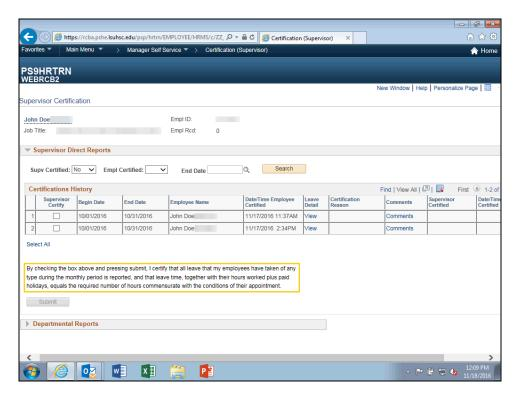
Step	Action
9.	Click the Line 1 Comments link.
	Comments



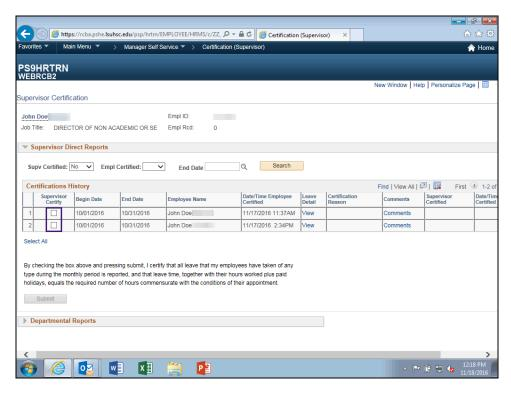
Step	Action
10.	Comments, such as the one shown here, are added to the Comments panel to indicate a supervisor override for an employee's attendance certification. Comments should be added when the following conditions occur:  • Employee transfer • Employee termination • Employee is on extended absence • Employee is on FMLA



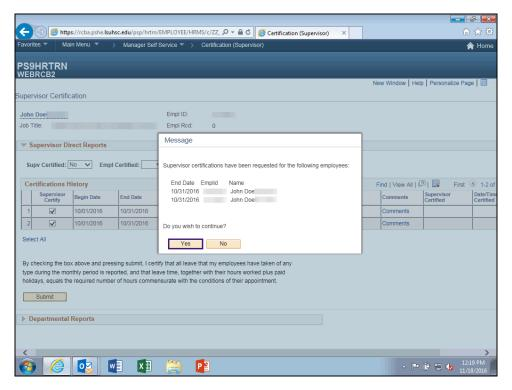
Step	Action
11.	Click the <b>Save</b> button.
	Save



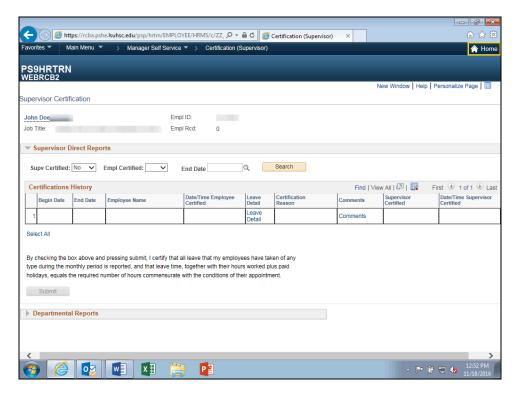
Step	Action
12.	Review the certification message located above the Certification History section. By clicking the Submit button, you are attesting that the information provided is correct.



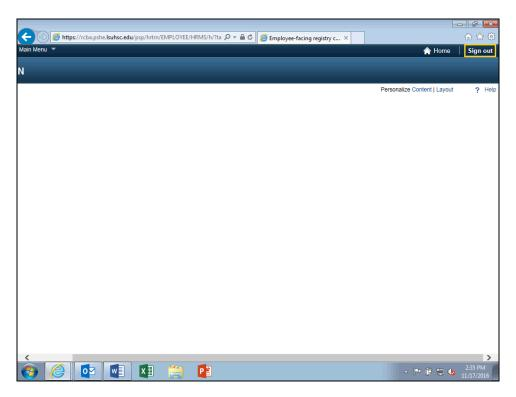
Step	Action
13.	You will click the Supervisor Certify checkbox for each employee whose attendance you wish to certify.  Click the Supervisor Certify Checkbox option.
14.	Click the <b>Submit</b> button.  Submit



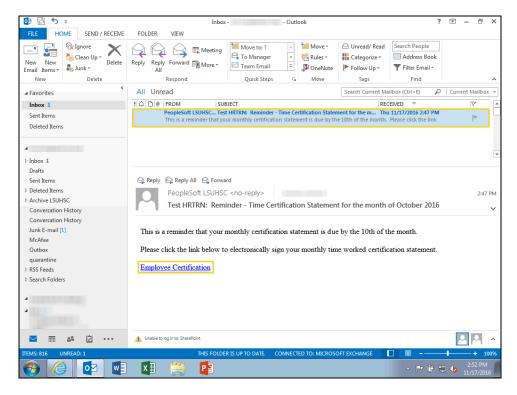
Step	Action
15.	A confirmation message displays.  • Click the <b>Yes</b> button to certify attendance for the displayed employees.  • Click <b>No</b> to return to the Supervisor Certification panel to make changes.  Click the <b>Yes</b> button.  Yes



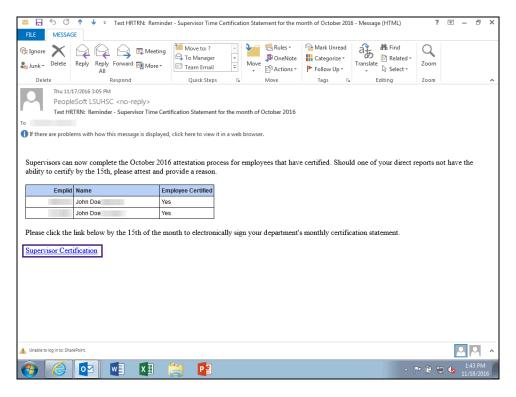
Step	Action
16.	Click the <b>Home</b> link.
	↑ Home



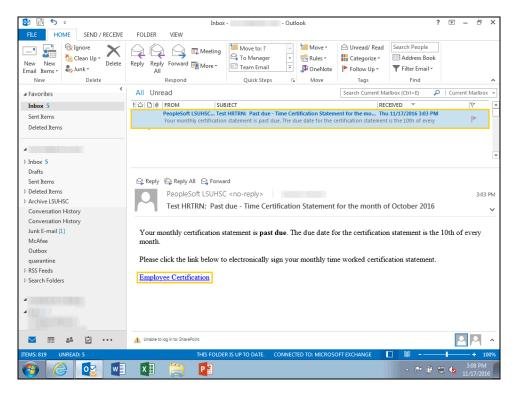
Step	Action
17.	Click the <b>Sign out</b> link.
	Sign out
18.	Additional Email Notifications



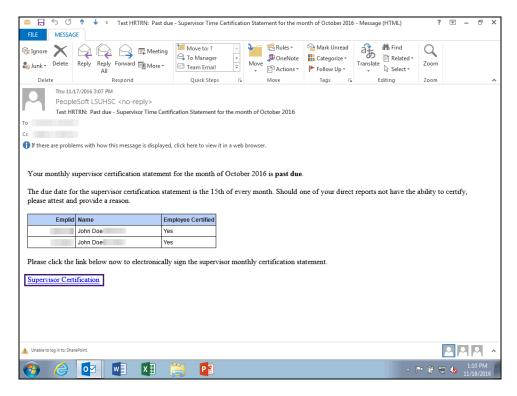
Step	Action
19.	On the <b>9th of each month</b> , <b>employees</b> will receive the email displayed here as a
	reminder to certify their attendance if they have not already done so.



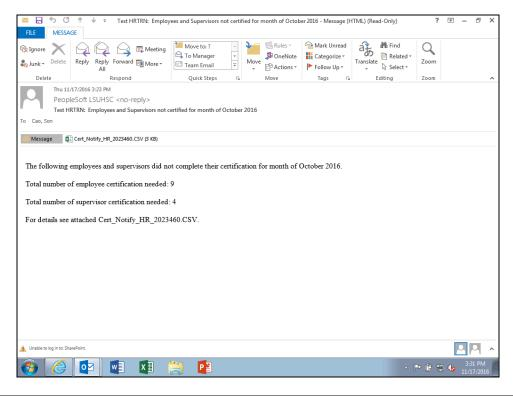
Step	Action
20.	On the <b>14th of each month</b> , <b>Supervisors</b> will receive the email displayed here as a reminder to certify attendance for their direct reports.
	NOTE: Complete steps 4 - 16 to certify direct reports attendance.



Step	Action
21.	On the <b>15th of each month</b> , <b>employees</b> who have failed to certify attendance will receive the Overdue Notice displayed here.



Step	Action
22.	On the <b>20th of each month</b> , <b>Supervisors</b> who have failed to certify attendance for their direct reports will receive the Overdue Notice displayed here
	NOTE: Complete steps 4 - 16 to certify direct reports attendance.



Step	Action
23.	On the <b>25th of each month</b> , Human Resource Management (HRM) is notified of <b>all employees and supervisors</b> who have <u>not</u> certified attendance for the indicated month.
24.	<ol> <li>Off campus from a cellphone, ipad, or other mobile tablet device:</li> <li>Login into remote.lsuhsc.edu,</li> <li>Click the Employee Self-Service bookmark.</li> <li>Login to the LSUHSC network.</li> <li>Login to PeopleSoft Self Service</li> <li>Click or tap the compass icon in the upper right corner. The NAV bar will appear on the right side of your screen.</li> <li>Click or tap on the "Classic Home" icon. (NOTE: If the "Classic Home" icon is not immediately visible, scroll the NAV bar up until it appears.)</li> <li>Navigate to Main Menu &gt; Manager Self Service &gt; Certification (Supervisor).</li> </ol>
25.	This completes <i>Online Attendance Certification - Supervisor</i> .  End of Procedure.